Installation:

1st nut should be spanned with 40 - 45Nm.

2nd nut should shall be brought at least to a snug-tight condition, with special care being given to avoid over-tightening. Nut-marking should be made acc. to figure after torque.

M16 nut:

1st nut should be spanned with 80 - 85Nm.

2nd nut should shall be brought at least to a snug-tight condition, with special care being given to avoid over-tightening. Nut-marking should be made acc. to figure after torque.

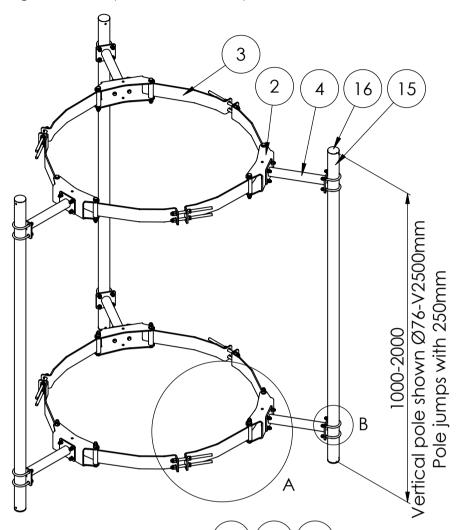
Maintenance:

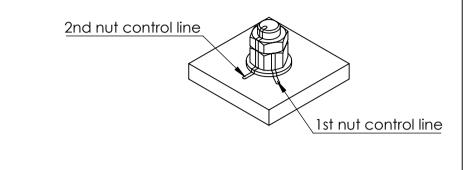
Visual inspection of bolt torque and any loose items is made 1 year after installation, and afterwards every 5th year.

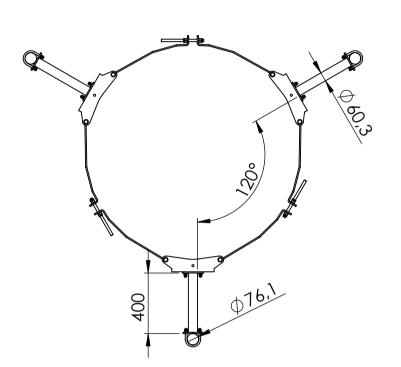
Check if the marking from bolt torque is still straight.

Check if the corrosion protection system is satisfactory.

Any findings must be repaired as soon as possible.

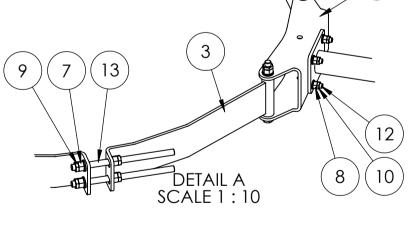


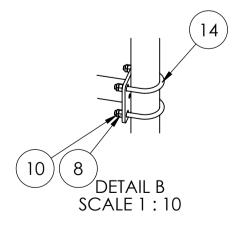




Basic wind Vb,0 = 27 m/s Terrain class TC = 1 Max height of installation = 70m

Max loads per 1 mount pole from equipment: 150kg, CxA=1.6m2





Rev.:

Carl C A/

ITEM NO.	PART NUMBER	DESCRIPTION	QTY.	
2	VB-Ø1000-3000 300	Horizontal pole bracket Ø1000-3000	6	
3	VBA-Ø1410-1520	Horizontal bracket for Ø1410-1520	12	
4	CVB_H400	Horizontal pole for C and V bracket - Vertical Ø60,3-76,1	6	
5	Washer ISO 7089 - 16		48	
6	Washer ISO 7089 - 12		72	
7	ISO - 4032 - M16 - W - N		36	
8	ISO - 4032 - M12 - W - N		48	
9	ISO - 4035 - M16 - N		36	
10	ISO - 4035 - M12 - N		48	
11	ISO 4014 - M16 x 180		12	
12	ISO 4017 - M12 x 45-N		24	
13	M16x280 DIN976	Horizontal pole bracket pin-bolts	12	
14	U-bolt M12 C-C = 90		12	
15	Pole Ø76-2500	Vertical pole Ø76,1 - length: 2500	3	
16	16 GL 76x1.6-4 tubular legs for Ø76,1			

t.:	Date:	Comment	t						
	_								
t	Customer.:								
f	Subjekt.:	Antenna c	offset f. Ø141	0-1520 with					
	Date.:	15-07-2020	Production no.	:	Scale.:	1:25	Format:A3		
10	Order no.:		Calculation:		Int.:	SP/MRF	Projektion:		
	Drawing. No.:	VB-Ø1410-1520) H400		Note.:		Tolerance: DS/EN 1090-2		
This drawing is our property and must not be copied, transfered or in any way used by a third party without our written permission DS/ISO 2768-2-L									
/S M	anufacturing	Engineering Cor	mmerc Smedevej 2 [DK-6900 Skjern Tel.	+45 973510	066 Fax +45 9735127	76 www.carl-c.com		