Installation:

1st nut should be spanned with 40 - 45Nm.

2nd nut should shall be brought at least to a snug-tight condition, with special care being given to avoid over-tightening. Nut-marking should be made acc. to figure after torque.

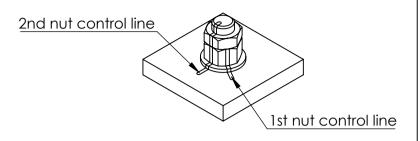
Maintenance:

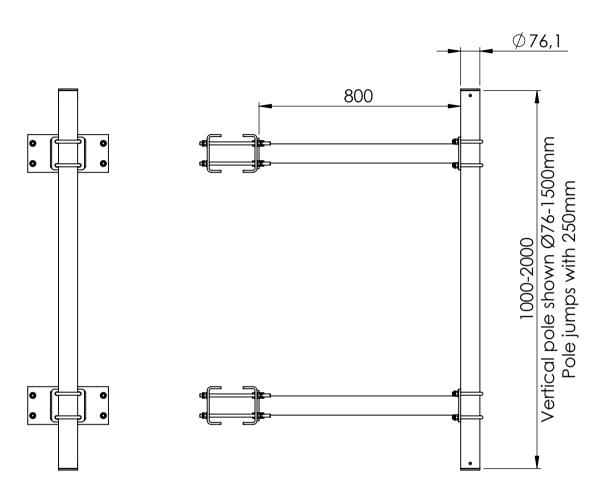
Visual inspection of bolt torque and any loose items is made 1 year after installation, and afterwards every 5th year.

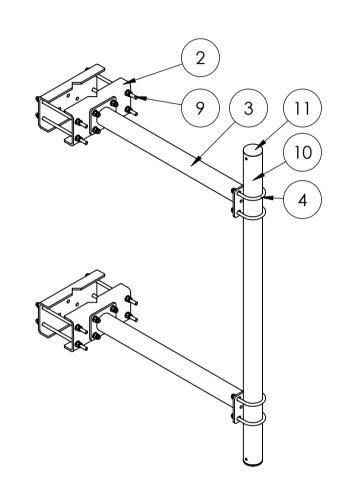
Check if the marking from bolt torque is still straight.

Check if the corrosion protection system is satisfactory.

Any findings must be repaired as soon as possible.







Basic wind Vb,0 = 27 m/s Terrain class TC = 1 Max height of installation = 70m

Max loads per 1 mount pole from equipment: 100kg, CxA=1.0m2

ITEM NO.	PART NUMBER	DESCRIPTION	QTY.
2	CB-L120-180 300	C bracket L120-180	4
3	CVB_H800	Horizontal pole for C and V bracket - Vertical Ø60,3-76,1	2
4	U-bolt M12 C-C = 90		4
5	Washer ISO 7089 - 12		40
6	ISO 4017 - M12 x 45-N		8
7	ISO - 4032 - M12 - W - N		32
8	ISO - 4035 - M12 - N		32
9	M12x280 DIN976	Horizontal pole bracket pin-bolts	8
10	Pole Ø76-1500	Vertical pole Ø76,1 - length: 1500	1
11	GL 76x1.6-4	tubular legs for Ø76,1	2

Rev.:	Int.:	Date:		Comment		·				
	X	Customer.:								
	4	Subjekt.: Antenna offset f. L120-180 with fixed pole								
**		Date.:	24-06-	2020	Production i	no.:	S	Scale.: 1:15		Format:A3
0	A/ST	Order no.:			Calculation:	:	li	nt.: SP/M	RF	Projektion:
Ca	Drawing. No.: CB-L120-180 H800 Note.:							Tolerance: DS/EN 1090-2		
This drawing is our property and must not be copied, transfered or in any way used by a third party without our written permission DS/ISO 2768-2-L										
Carl C	A/S M	anufacturing	Enginee	ering Commerc	Smedevej 2	DK-6900 Skje	rn Tel. +45 9	97351066 F	ax +45 973512	76 www.carl-c.com